Ultralux 400 25W LED



Custodial

Infrastructure

Our most robust and versatile bulkhead, available with a surface mounted (S) or semi-recessed base (R) and a variety of sensing options. Semi-recessed units can be supplied with a die-cast aluminium guard (RG), cowl (RC) or visor guard (RV).

Applications

- Cell Toilets and shower areas
- Stairwells
- Prison circulation areas
- Police stations
- Detention centres
- Schools
- Industrial
- Corridors
- Walkways



Features

- Die-cast aluminium base
- Clear or opal prismatic UV stabilised fire retardant polycarbonate diffuser
- SA770 low smoke low toxicity silicone elastomer
- IP65
- IK10

Options

- Black, Grey or White
- Integrated 3hr emergency & optional self-test
- Digital Dimmable Ballast
- Microwave
- Dusk to Dawn
- Security screws included for added vandal resistance *





^{*}Supplied in a separate bag. Security screwdriver WS7115 required.

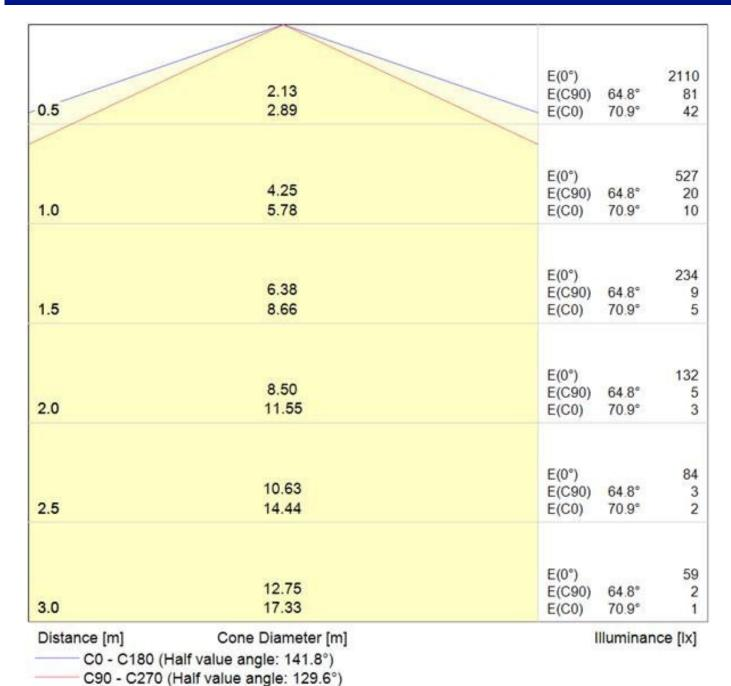
Ultralux 400 25W LED

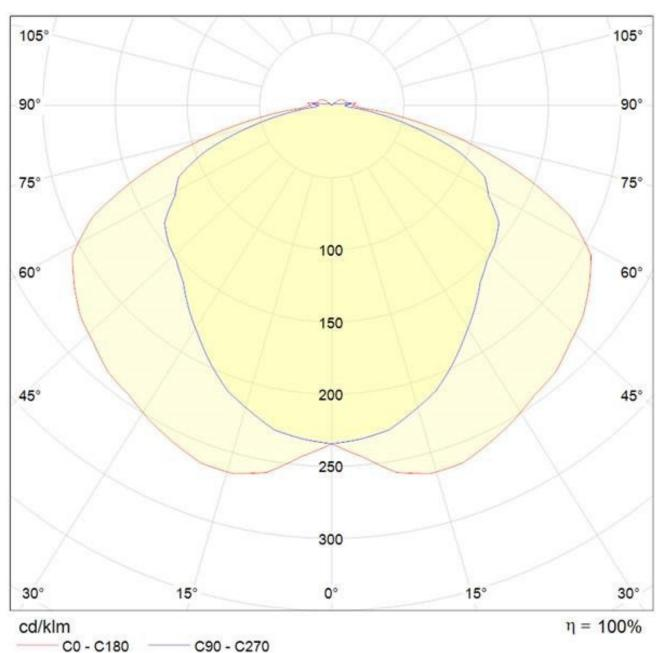


Technical Specifications

LUMINAIRE CHARACTERISTICS					
LEDs	Tridonic CLE G4				
DRIVER	Constant current				
WORKING TEMP	-25°C to 50°C				
EMERGENCY WORKING TEMP	-5°C to 50°C				
SYSTEM LUMENS	2250lm				
EFFICACY	120.3lm/W				
CRI	>80				
CCT	4000K				
LIFETIME	50,000hrs				
IP RATING	IP65				
IK RATING	IK10				
ELECTRICAL CHARACTERISTICS					
POWER	18.7W				
VOLTAGE	35.4 – 40.3V				
CURRENT	500mA				

Photometric Data





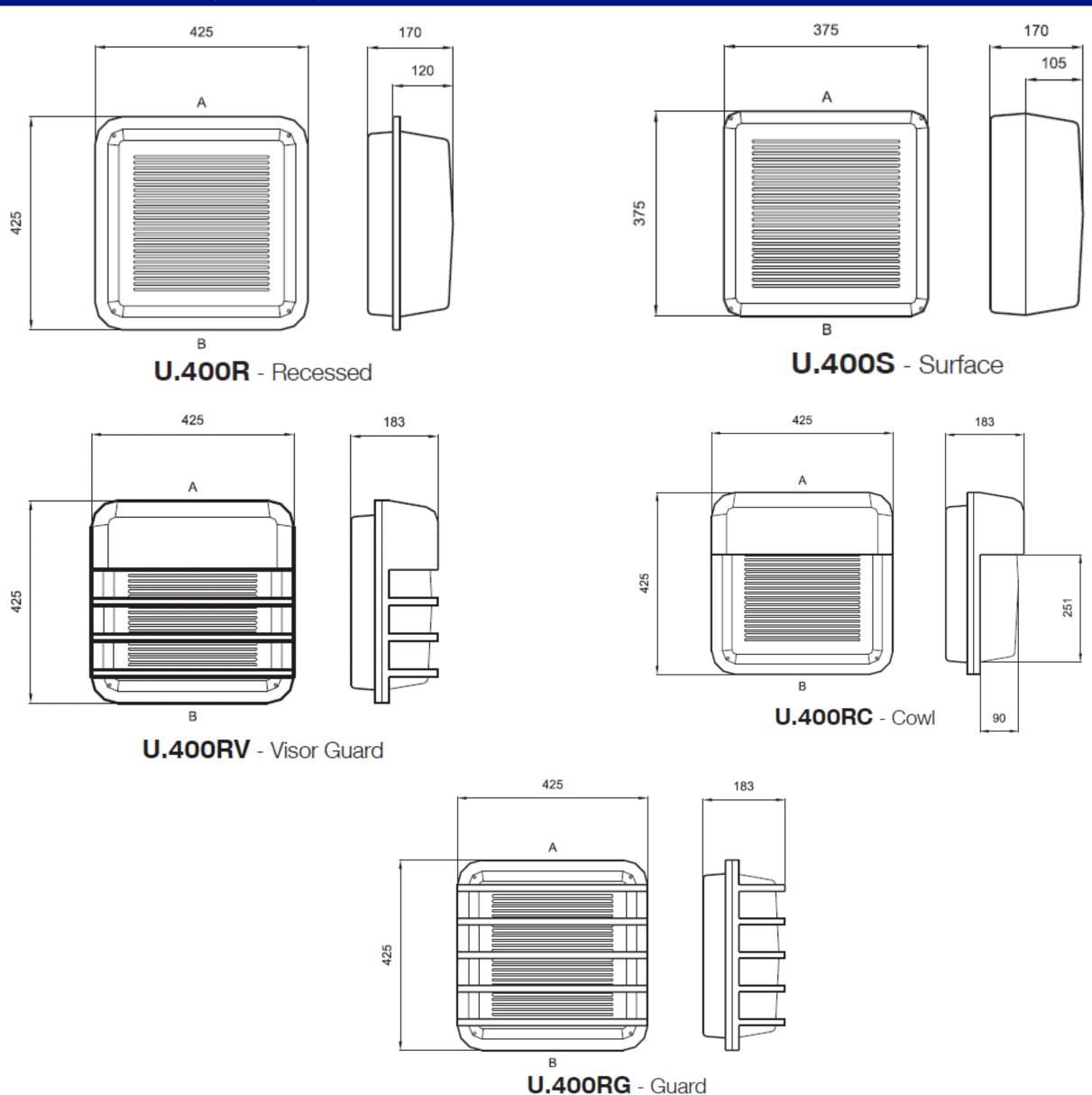




Ultralux 400 25W LED

<u>Gughtrie</u>

Dimensions (mm)



Sample Order Code

U.400S-25LED	+ EMG	+	MWD	/	W	/	OP
Luminaire	Emergency		Sensor		Finish		Diffuser
U.400	Emergency = EMG		Dusk to Dawn = DD Corridor Function = CF CF+Daylight Monitoring = CFDM Microwave = MWD		Black = B Grey = G White = W		Opal = OP Clear = CL

U.400S-25LED+EMG+MWD/W/OP = Surface Base 25WLED, Emergency, Microwave, White, Opal Diffuser

