# CPS Large 25W LED



Custodial

Infrastructure

**Social Housing** 

The big brother of the CPS small, this large anti-vandal circular surface mounted bulkhead is ideal for areas prone to vandalism. Available with emergency and microwave detector options.

#### **Applications**

- Underpasses
- Stairwells
- Car Parks
- Stations
- Prison circulation areas
- Police stations
- Detention centres
- Schools
- Corridors
- Indoor sports applications



#### **Features**

- Die-cast aluminium base
- Clear or opal prismatic UV stabilised fire retardant polycarbonate diffuser
- SA770 low smoke low toxicity silicone elastomer
- IP65
- IK10++

### **Options**

- Black, Grey or White
- Integrated 3hr emergency & optional self-test
- Digital Dimmable Ballast
- Microwave
- Dusk to Dawn
- Security screws included for added vandal resistance \*





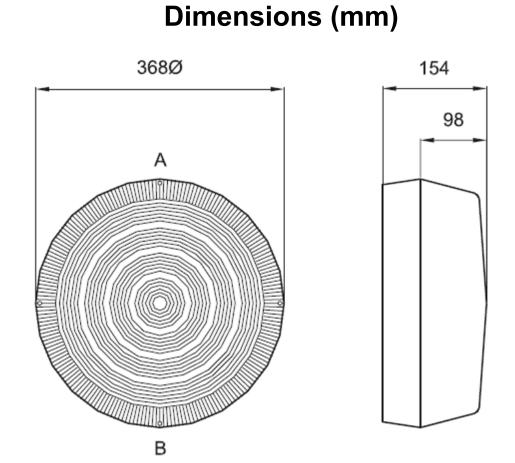
<sup>\*</sup>Supplied in a separate bag. Security screwdriver WS7115 required.

## CPS Large 25W LED

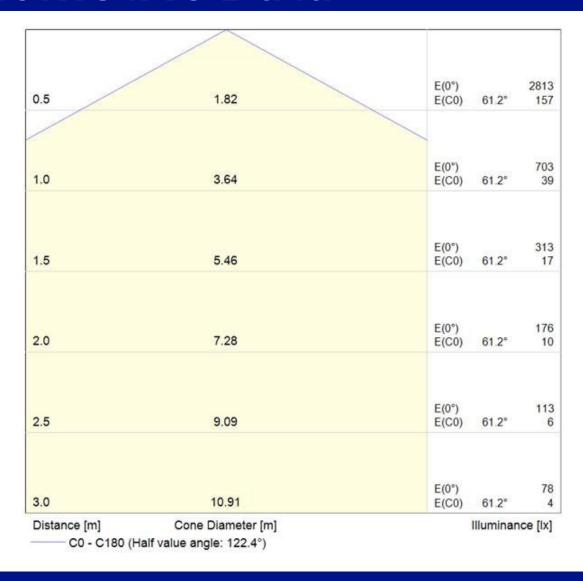


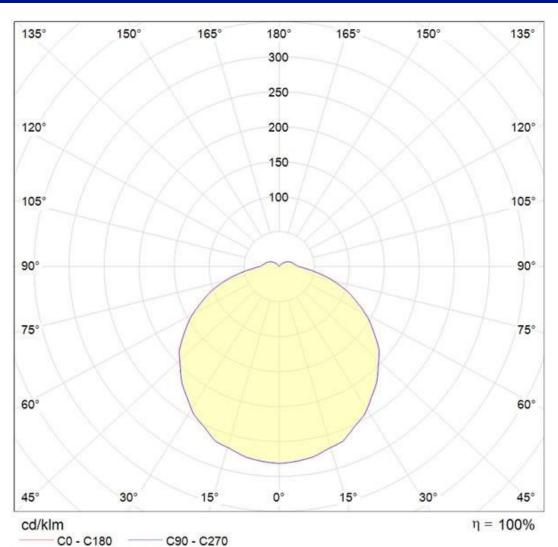
### **Technical Specifications**

LUMINAIRE CHARACTERISTICS	
LEDs	Tridonic CLE G4
DRIVER	Constant current
WORKING TEMP	-25°C to 50°C
EMERGENCY WORKING TEMP	-5°C to 50°C
SYSTEM LUMENS	2500lm
EFFICACY	106.8lm/W
CRI	>80
ССТ	4000K
LIFETIME	50,000hrs
IP RATING	IP65
IK RATING	IK10++
ELECTRICAL CHARACTERISTICS	
POWER	23.4W
VOLTAGE	36.3 – 41.8V
CURRENT	600mA



### **Photometric Data**





### Sample Order Code

CL (LARGE) G **EMG MWD CPS-25LED** + Sensor **Finish Diffuser** Luminaire **Emergency** Dusk to Dawn = DD **CPS** Opal = OP Emergency = EMG Black = B Corridor Function = CF Clear = CL Grey = GCF+Daylight Monitoring = CFDM White = W Microwave = MWD

CPS-25LED+EMG+MWD/G/CL (LARGE) = 25WLED, Emergency, Microwave, Grey, Clear Diffuser

(( BS.EN60598-2-1 IP65